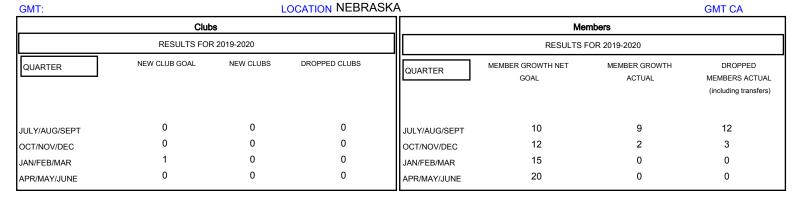
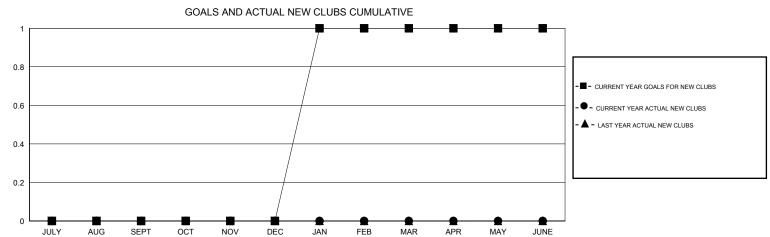
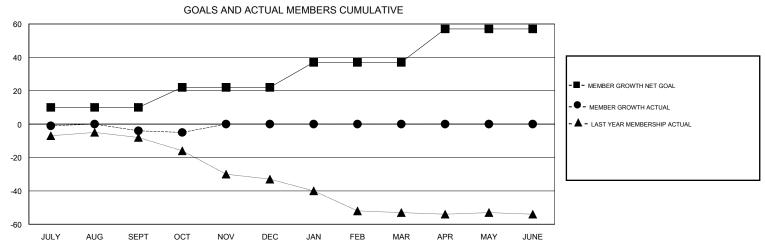
MONTHLY MEMBERSHIP PROGRESS REPORT

District 38 L







DROPPED CLUBS: 0 DROPPED MEMBERS		8 CLUBS OF 38 ADDED 1 OR MORE NEW MEMBERS	GENDER DISTR MALE FEMALE	IBUTION 631 (74.85%) 212 (25.15%)	
DECEASED	2	CLICK HERE FOR CUMULATIVE MEMBERSHIP DATA	TOTAL FAMILY UNIT MEMBERS		192
CLUB CANCELLED OTHER	0 13		FAMILY MEMBERS PAYING HALF DUES		97
TOTAL	15				

Results as of: 10/31/2019